#### **CLARITY PPM ACADEMY** 2019



#### VISUALS

- Q Search...
  - O % COMPLETE
  - O BUDGET REMAINING
  - JDGET SPENT

  - AVANATAN pre-built components effort remain...
  - O EFFORT REMAINING
  - O EFFORT SPENT

TIMELINE



MODULES



#### Extending the value of Clarity PPM with pre-built components

#### Why Extend

- Clarity PPM is feature rich but no two companies are exactly the same
- Requirements for Clarity PPM differ
- Not all features necessary to make your daily work easier are available in Clarity PPM

#### Extending the value of Clarity PPM with pre-built components

#### **How to Extend**

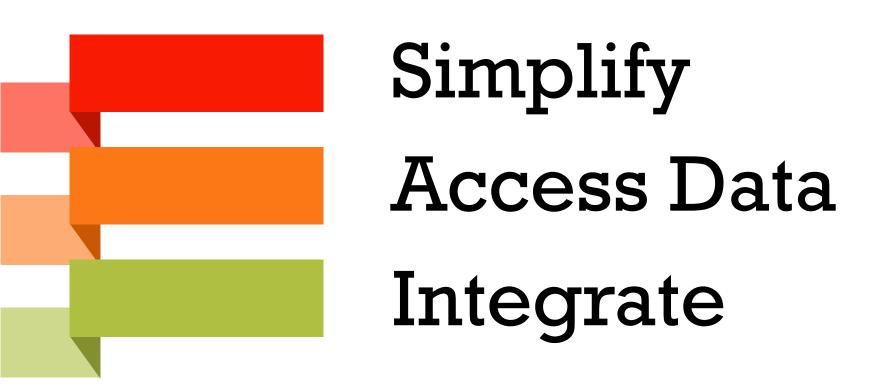
Don't and live with the capabilities as they are

Build your own

Benefit from available add-ons and support

#### Session Agenda

Extending the value of Clarity PPM with pre-built components







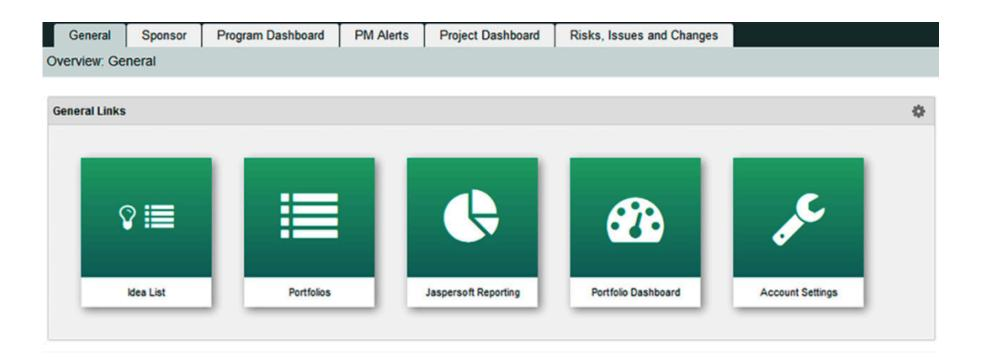
# Simplify



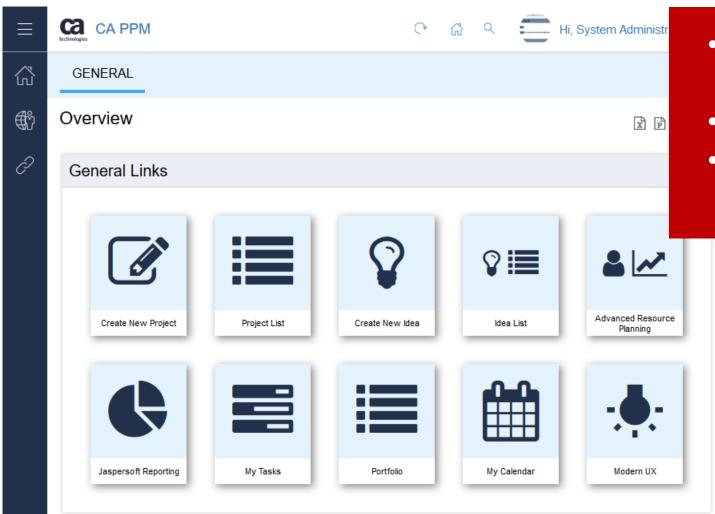


## Intuitive Navigation in Clarity PPM

Simplify access to Clarity PPM capabilities with tiles

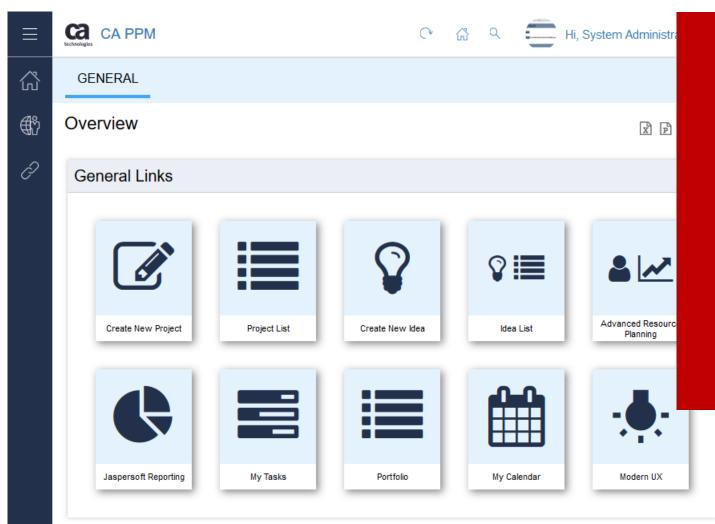


## Navigation Tiles: General



- One-Click Navigation to Pages and Subpages
- Better User Experience
- Graphical visualization of navigation links in CA PPM

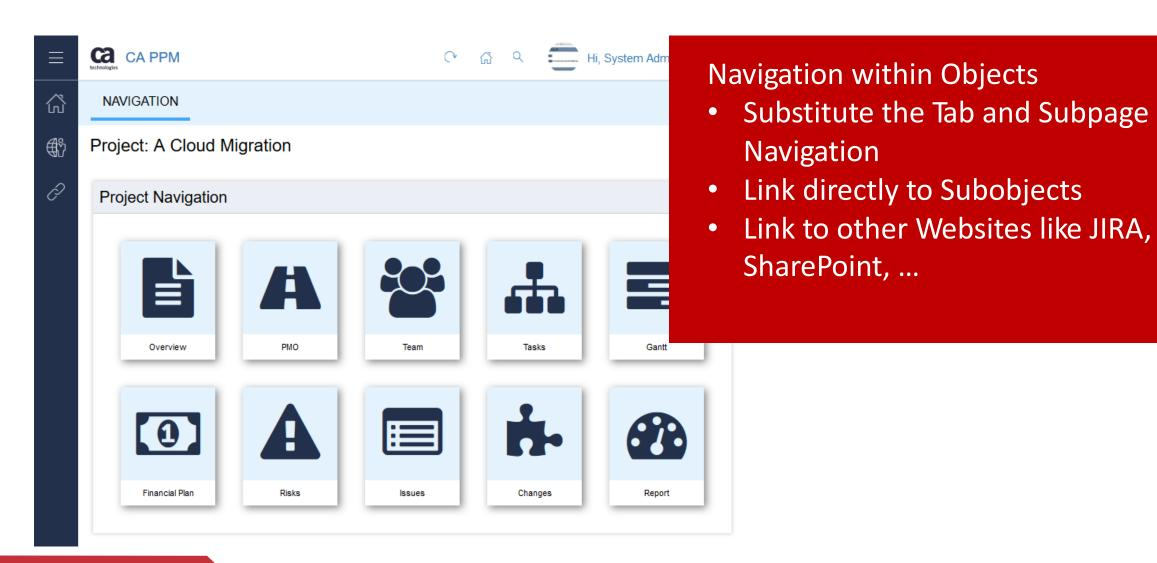
## Navigation Tiles: General



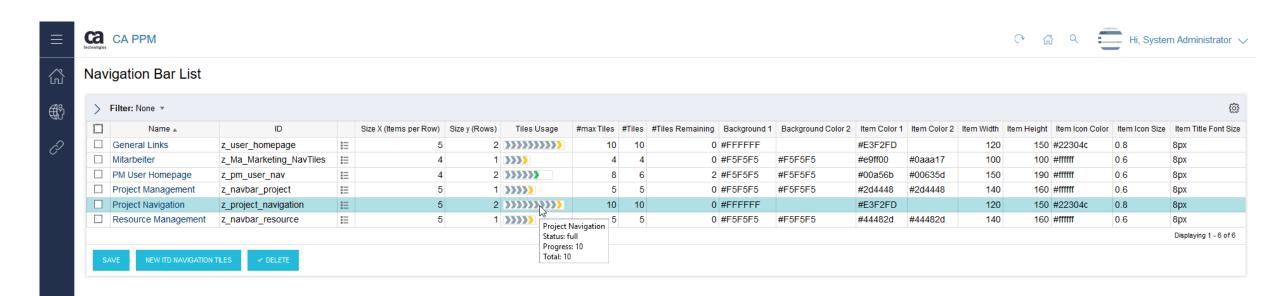
A great number of possibilities:

- Create new Projects/Ideas/...
- Open:
  - (Sub-) Pages
  - Lists
  - Reports
- Call Actions
- Call URLs with context specific parameters

#### Navigation Tiles : Projects

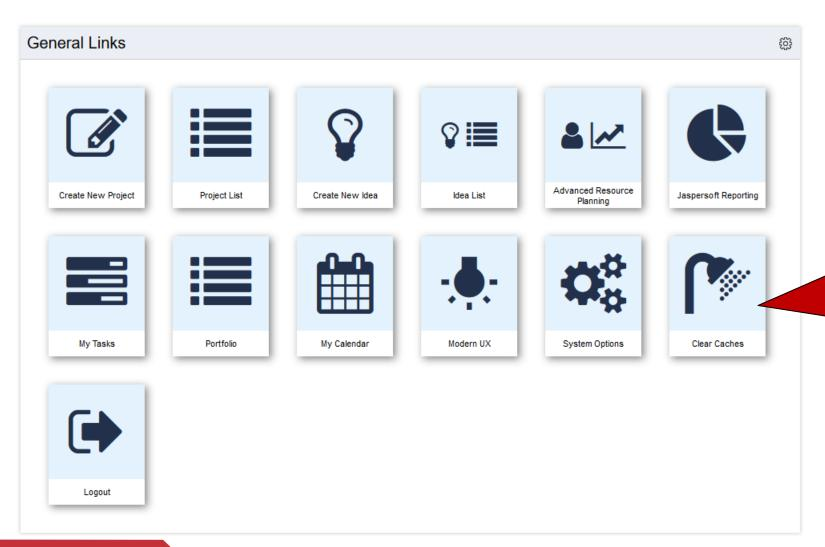


## Navigation Tiles: Configuration



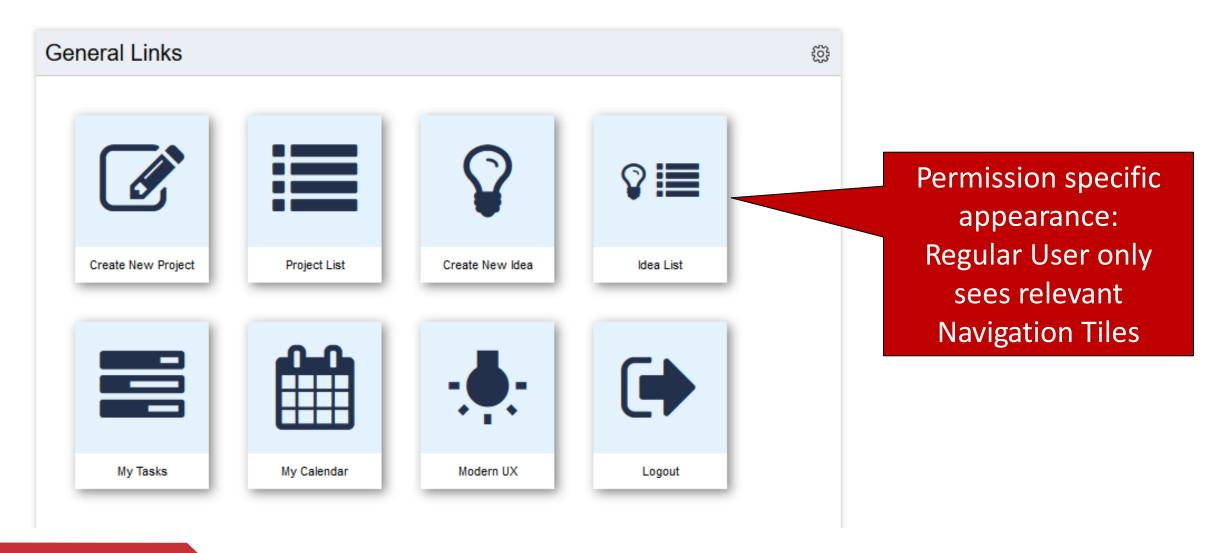
Quick and Easy configuration

#### Navigation Tiles: Permissions

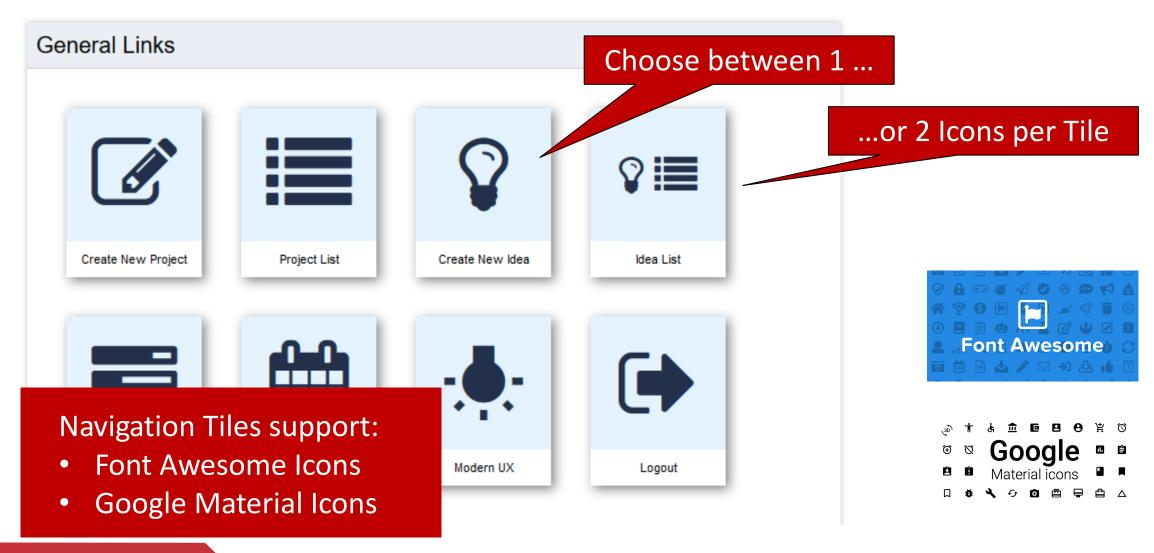


Permission specific appearance:
Admin User sees all of the Navigation Tiles


#### Navigation Tiles: Permissions



## Navigation Tiles: Wide selection of icons



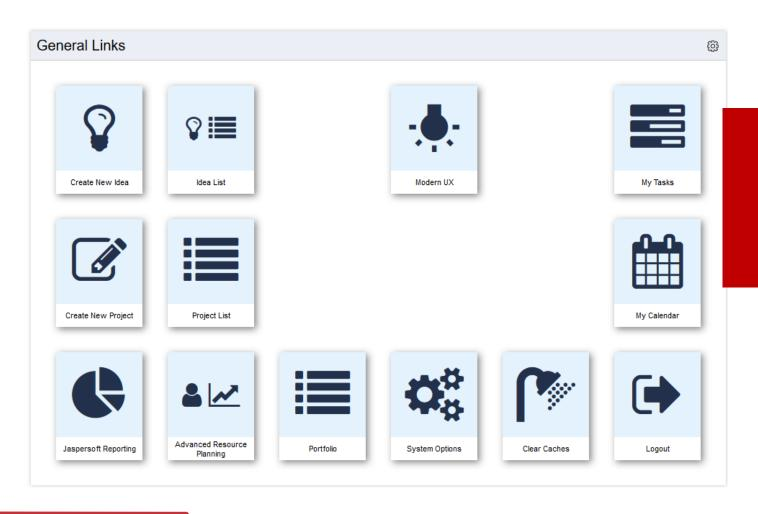
## Navigation Tiles: Flexible and easy arrangement



Navigation Tiles can be sorted for using the available space in a flexible way

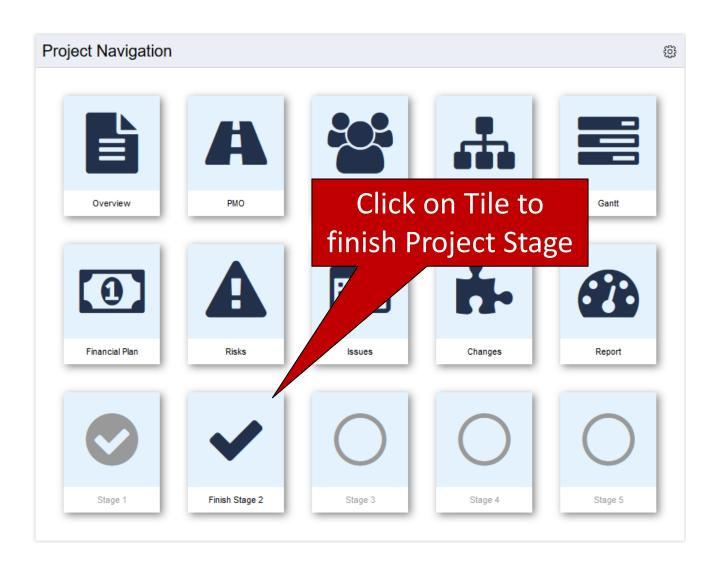
Logout

## Navigation Tiles: Flexible and easy arrangement

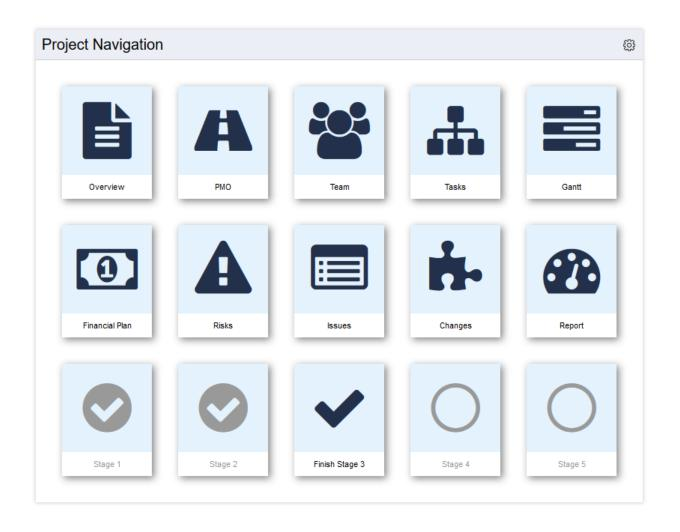


It is also possible to use a fixed position to group the Tiles

## Navigation Tiles: Change tiles depending on Stage



## Navigation Tiles: Change tiles depending on Stage




## Navigation Tiles: Configure them yourself

- Texts and Links:
  - Title
  - URL
  - Hover Text

- Security:
  - Permissions

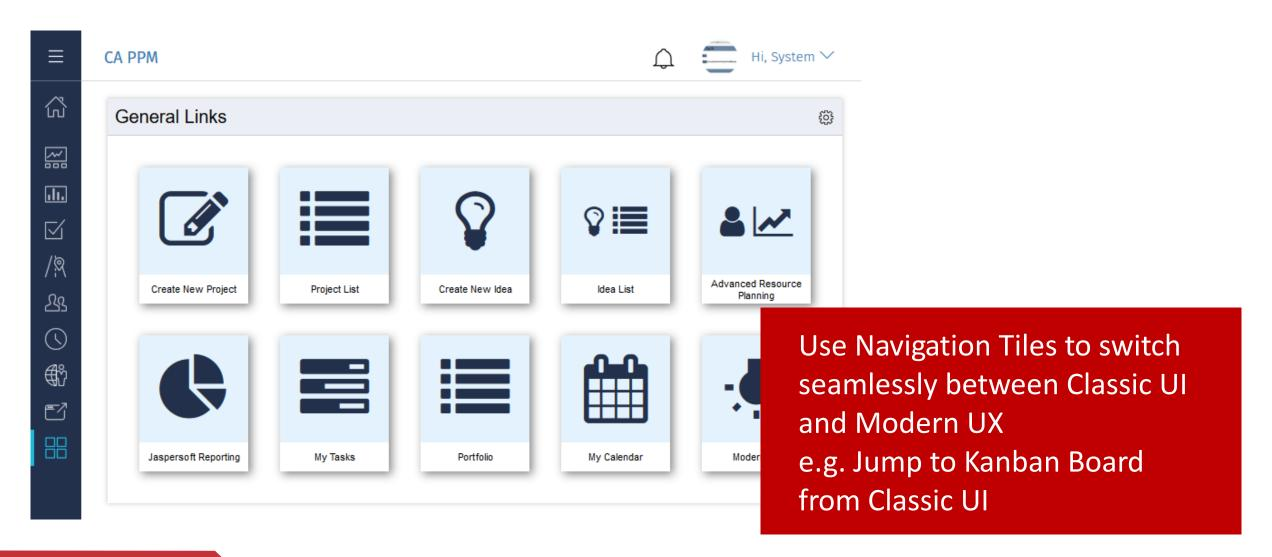
- The Look and Feel:
  - Style
  - Colors
  - Position
  - Icons
  - Sizes







#### Navigation Tiles: Integrate Classic into Modern UX



## Action Item Responder

Easily respond to Clarity PPM Action Items directly within email

Here is the timesheet for David Matzdorf for the time period of 08/2	6/2017	- 09/01/2017
--	--------	--------------

Investment	Task	Sat 08/26	Sun 08/27	Mon 08/28	Tue 08/29	Wed 08/30	Thu 08/31	Fri 09/01	Total
Acme Development Project	Acme Development Project			3	3	1	5	3	15
Acme Development Project	Core Development			2	4	4	1	1	12
Acme Development Project	UI Development			1	1	3	1	1	7
Acme Development Project	Database Development			5	2	3	1	1	12
Acme Development Project	Testing			2	1	4	2	1	10
Total				13	11	15	10	7	56

Approve

Return

## Action Item Responder

Improve Action Item response times

Simplifies dealing with Action Items for managers

Works with any mail client

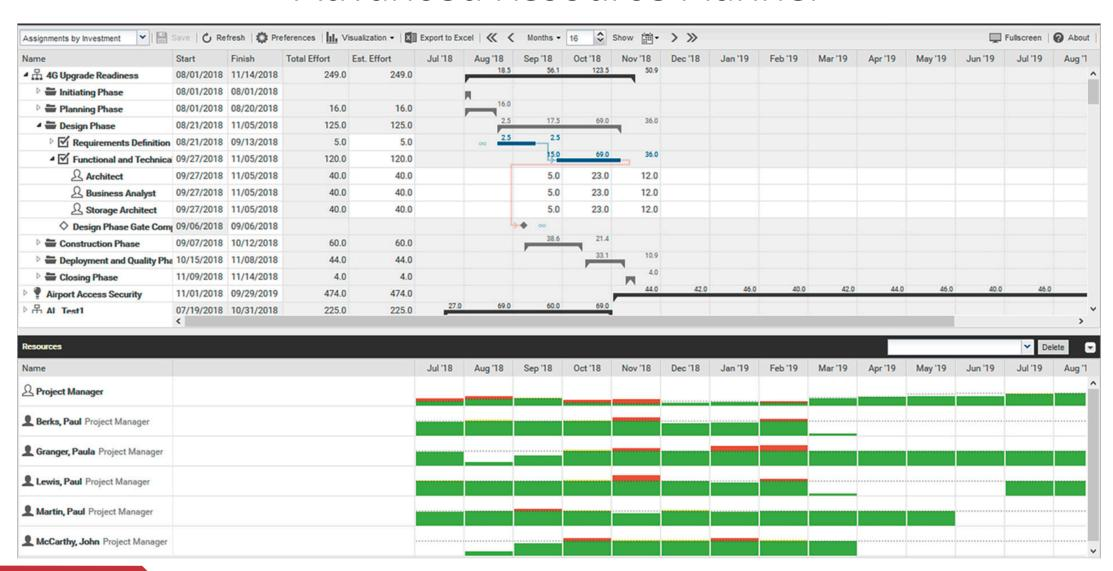
Supports adding Notes to response

#### Advanced Resource Planner

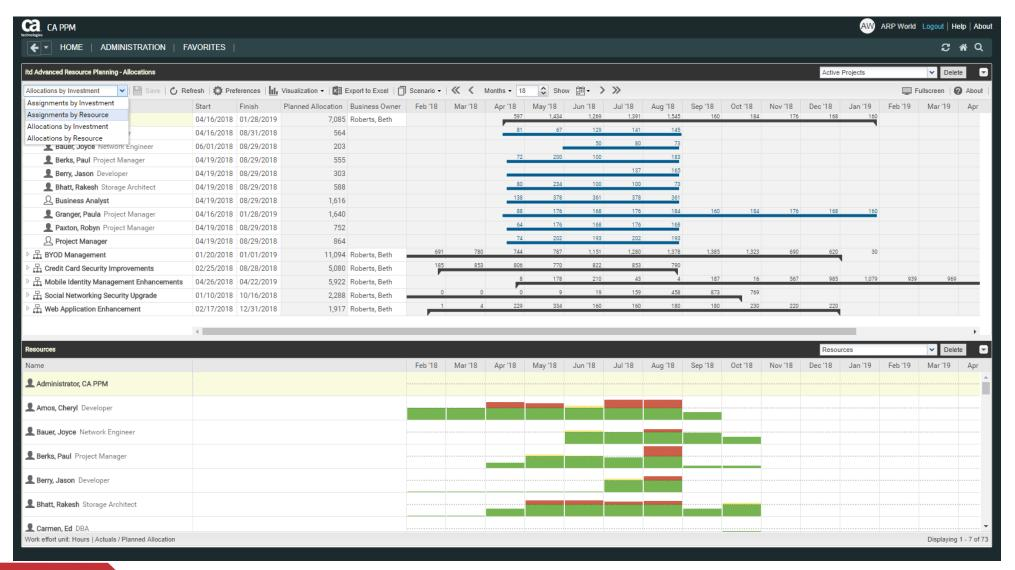
Is your Resource Planning tedious and prone to errors?

- Single or cross-project resource planning
- Optimally and quickly plan your resources
- See effects of changes in plan to resource workload in real-time

#### Advanced Resource Planner



#### Advanced Resource Planner: Views



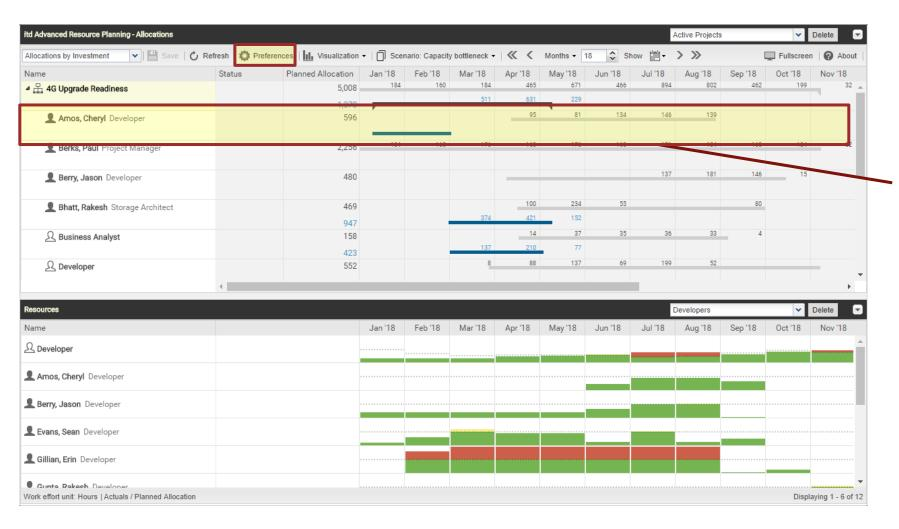


#### Advanced Resource Planner: Roles or Resource

Advanced Resource Planning allows you to see directly whether a role or a specific resource is scheduled for a project.



#### Advanced Resource Planner: Scenarios



**Upper bar : Planned resource allocation** 

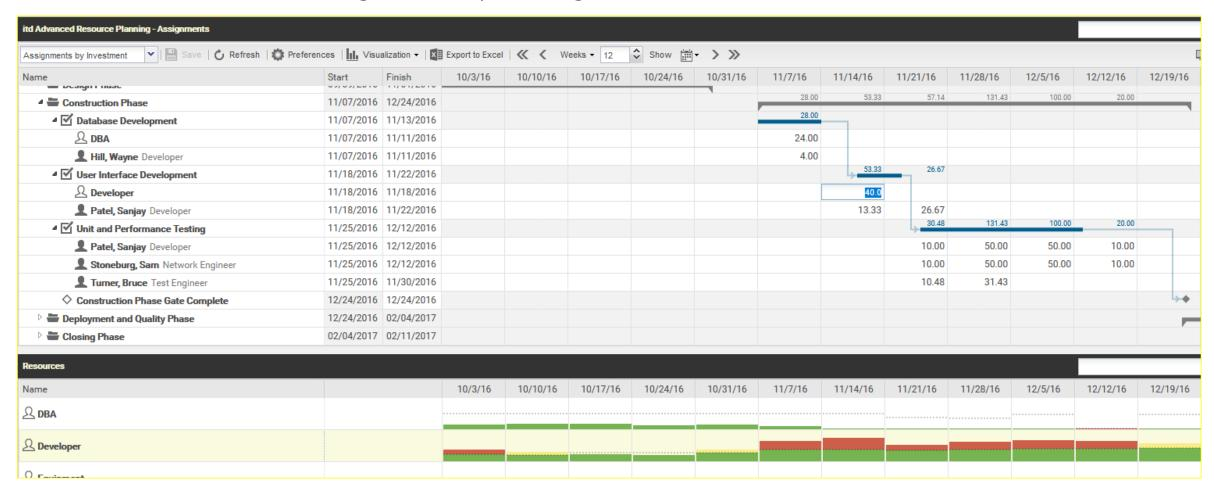
Lower bar
Resource Allocation Scenario

#### Advanced Resource Planner: Scenarios

d Advanced Resource Planning - Allocations													IT		<b>▼</b> Delete
ocations by Resource	Refresh   🌼 Prefere	nces     Visuali	zation ▼   🗍 So	enario: Capacity be	ottleneck ▼   ≪	Months →	18 🗘 Sho	w 📺 - > >	>					E Fu	ıllscreen   🕜 Abo
ame	Feb '18	Mar '18	Apr '18	May '18	Jun '18	Jul '18	Aug '18	Sep '18	Oct '18	Nov '18	Dec '18	Jan '19	Feb '19	Mar '19	Apr '19
Amos, Cheryl Developer	160 / 0	176 / 0	249 / -81	243 / -67	199 / -31	292 / -116	305 / -121	100 / 60	0 / 184	0 / 176	0 / 168	0 / 184	0 / 160	0 / 168	0 / 176
	160 / 0	176 / 0	168 / 0	176 / 0	70 / 98	150 / 26	160 / 24	100 / 60	0 / 184	0 / 176	0 / 168	0 / 184	0 / 160	0 / 168	0 / 176
△ Architect	260 / 591	306 / 642	132 / 711	313 / 766	301 / 731	180 / 1,020	135 / 1,130	116 / 1,135	133 / 1,178	225 / 1,082	322 / 970	353 / 1,303	307 / 1,133	322 / 1,054	245 / 1,299
	260 / 591	306 / 642	132 / 711	313 / 766	301 / 731	180 / 1,020	135 / 1,130	116 / 1,135	133 / 1,178	225 / 1,082	322 / 970	353 / 1,303	307 / 1,133	322 / 1,054	245 / 1,299
■ Bauer, Joyce Network Engineer	0 / 160	0 / 176	0 / 168	0 / 176	189 / -21	170 / 6	223 / -39	150 / 10	110 / 74	0 / 176	0 / 168	0 / 184	0 / 160	0 / 168	0 / 176
	0 / 160	0 / 176	0 / 168	0 / 176	139 / 29	90 / 86	150 / 34	150 / 10	110 / 74	0 / 176	0 / 168	0 / 184	0 / 160	0 / 168	0 / 176
Berks, Paul Project Manager	0 / 160	0 / 176	72 / 96	200 / -24	170 / -2	150 / 26	338 / -154	26 / 134	32 / 152	0 / 176	0 / 168	0 / 184	0 / 160	0 / 168	0 / 176
	0 / 160	0 / 176	0 / 168	0 / 176	70 / 98	150 / 26	155 / 29	26 / 134	32 / 152	0 / 176	0 / 168	0 / 184	0 / 160	0 / 168	0 / 176
品 4G Upgrade Readiness			72	200	100		183								
且 BYOD Management					70	150	155	26	32						
					70	150	155	26	32	_					
Credit Card Security Improvements		Dluc	aaa la a	اممانمما	ka aban		ممامم								
_		Blue	number	s indicat	te chan	ges in tr	ie pian								
品 Financial Process Audit		scer	ario (co	mpared	to the	original	plan)								
• Posses Assess Posses	0./160		0 / 168				246 / -62	0 / 160	0 / 184	0 / 176	0 / 160	0 / 10 4	0 / 160	0 / 160	0 / 176
Berry, Jason Developer	0 / 160 0 / 160	0 / 176 0 / 176	0 / 168	1 / 175 1 / 175	6 / 162 6 / 162	200 / -24 63 / 113	80 / 104	0 / 160	0 / 184	0 / 176	0 / 168 0 / 168	0 / 184 0 / 184	0 / 160 0 / 160	0 / 168 0 / 168	0 / 176 0 / 176
							,								
■ Bhatt, Rakesh Storage Architect	1 / 159	2 / 174	101 / 67 442 / -274	235 / -59 152 / 24	221 / -53	216 / -40	230 / -46	100 / 60	211 / -27	0 / 176	0 / 168	0 / 184	0 / 160	0 / 168	0 / 176
0	1 / 159	376 / -200			121 / 47	116 / 60	157 / 27	100 / 60	211 / -27	0 / 176	0 / 168	0 / 184	0 / 160	0 / 168	0 / 176
A Business Analyst	320 / -58	352 / 295	306 / 1,015	554 / 829	361 / 968	378 / 1,006	361 / 910	0 / 1,222	0 / 1,351	0 / 1,307	0 / 1,357	0 / 1,636	0 / 1,422	0 / 1,510	0 / 1,584
	320 / -58	352 / 295	168 / 1,152	176 / 1,208	0 / 1,329	0 / 1,384	0 / 1,271	0 / 1,222	0 / 1,351	0 / 1,307	0 / 1,357	0 / 1,636	0 / 1,422	0 / 1,510	0 / 1,584
Larmen, Ed DBA	0 / 160 0 / 160	0 / 176 0 / 176	0 / 168 0 / 168	0 / 176 0 / 176	0 / 168 0 / 168	6 / 170 6 / 170	66 / 118 66 / 118	73 / 87 73 / 87	142 / 42 142 / 42	0 / 176 0 / 176	0 / 168 0 / 168	0 / 184 0 / 184	0 / 160 0 / 160	0 / 168 0 / 168	0 / 176 0 / 176
				-,											-,
L Chasen, Nicole	0 / 160	0 / 176 0 / 176	0 / 168 0 / 168	0 / 176 0 / 176	0 / 168 0 / 168	0 / 176 0 / 176	0 / 184 0 / 184	0 / 160 0 / 160	0 / 184	0 / 176 0 / 176	0 / 168	0 / 184 0 / 184	0 / 160	0 / 168 0 / 168	0 / 176 0 / 176
	0 / 160								0 / 184		0 / 168		0 / 160		
Object to the state of the stat	226 / -66 226 / -66	245 / -69	57 / 111	56 / 120	137 / 31	40 / 136	40 / 144	0 / 160	0 / 184	0 / 176	0 / 168	0 / 184	0 / 160	0 / 168	0 / 176
L Childers, Valerie Architect		245 / -69	57 / 111	56 / 120	137 / 31	40 / 136	40 / 144	0 / 160	0 / 184	0 / 176	0 / 168	0 / 184	0 / 160	0 / 168	0 / 176
		00 / 4 / 7	190 / -22	178 / -2	174 / -6	174 / 2	180 / 4	180 / -20 180 / -20	230 / -46 230 / -46	220 / -44 220 / -44	220 / -52 220 / -52	0 / 184 0 / 184	0 / 160 0 / 160	0 / 168 0 / 168	0 / 176 0 / 176
	24 / 136	29 / 147		170 / 0	174 / 6	174 (0			/3II / -4h	//0/-44	//11/-5/				
Coleman, Joyce Architect	24 / 136 24 / 136	29 / 147	190 / -22	178 / -2	174 / -6	174 / 2	180 / 4								
	24 / 136			178 / -2	174 / -6 0	174 / 2 0 0	180 / 4	0	0	0	0	0	0	0	0

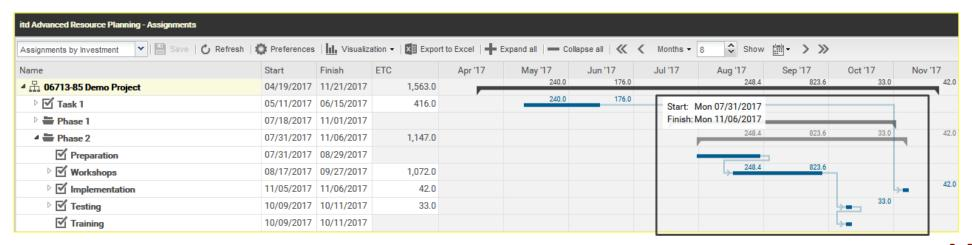
#### Advanced Resource Planner: ETC

Advanced Resource Planning enables planning at the detailed task level





## Advanced Resource Planner: Moving Tasks/Phases

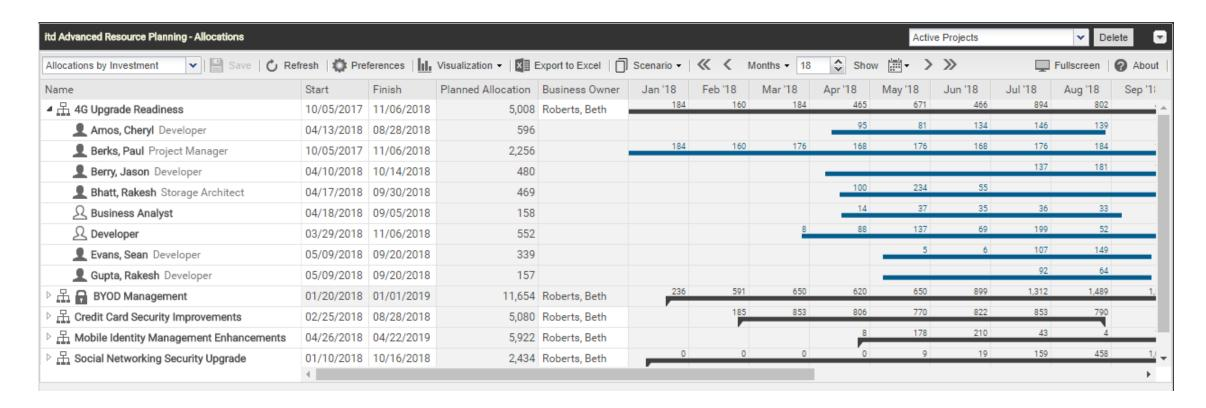


Move Gantt bar

itd Advanced Resource Planning - Assignments											
Assignments by Investment	defresh   🏟 Preferences	Visualiza	ation 🕶   🗓 Expor	t to Excel	Expand all   — Coll	lapse all   <b>《</b>	< Months ▼	8 \$ Show	<del>&gt; </del> »		
Name	Start	Finish	ETC	Apr '17	May '17	Jun '17	Jul '17	Aug '17	17 م	Oct '17	Nov '17
△ 🔓 06713-85 Demo Project	04/19/2017	11/21/2017	1,563.0		240.0	176.0			878.5	226.5	42.0
▷ 🗹 Task 1	05/11/2017	06/15/2017	416.0		240.0	176.0		Start: Tue 08/15	5/2017		
Phase 1	07/18/2017	11/01/2017						Finish: Tue 11/21	/2017		
△  ➡ Phase 2	08/15/2017	11/21/2017	1,147.0						878.5	226.5	42.0
✓ Preparation	08/15/2017	09/13/2017									
	09/01/2017	10/12/2017	1,072.0					-	878.5	193.5	
	11/20/2017	11/21/2017	42.0								42.0
<sup>▶</sup>	10/24/2017	10/26/2017	33.0							33.0	
✓ Training	10/29/2017	11/09/2017								<del>-</del>	_

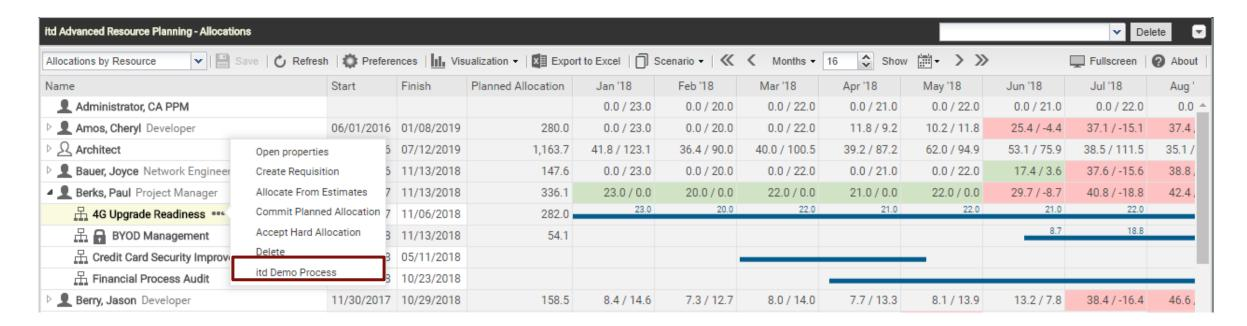
#### Advanced Resource Planner: Custom Attributes

Advanced Resource Planning allows you to filter by custom attributes and display them in columns in the tool.

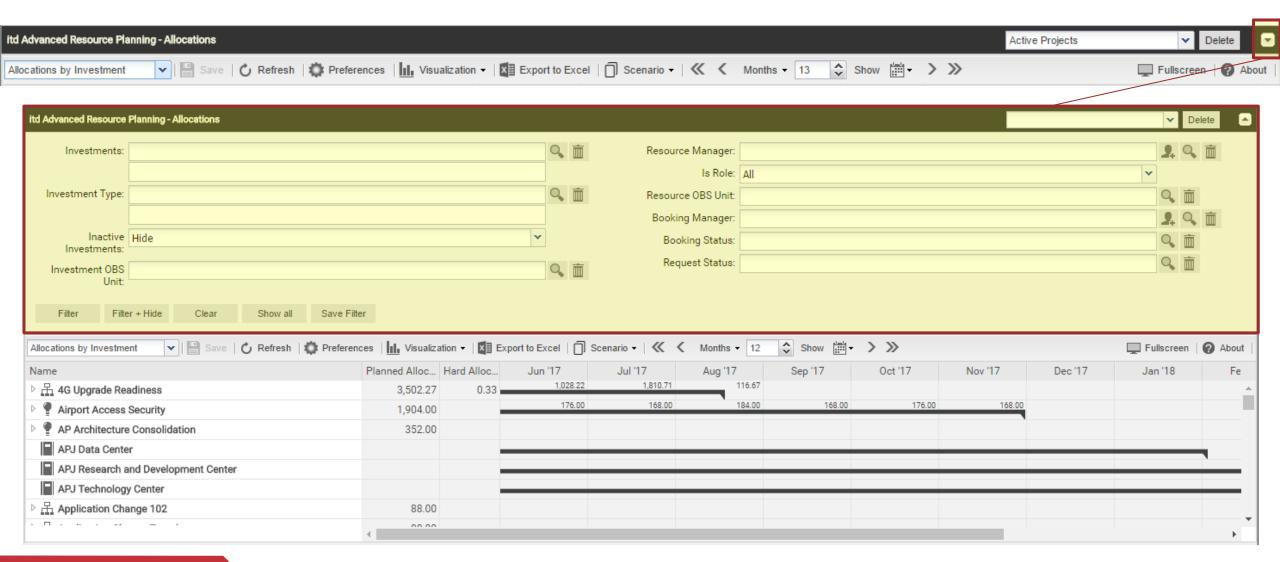


## Advanced Resource Planner: Trigger Actions

Advanced Resource Planning allows you to trigger custom actions from the editor. The selection of available actions in the context menu can be easily customized.



#### Advanced Resource Planner: Filters



#### Advanced Resource Planner: The Benefits

# FOR **Project Managers**

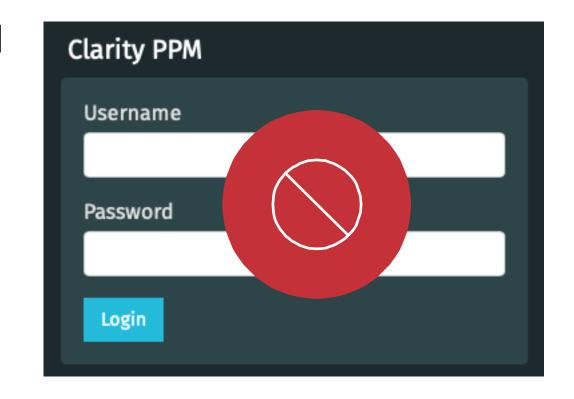
- Edit resource assignments or allocations for multiple projects on one screen
- Drill down into phases and tasks and edit detailed task assignments
- Real time feedback color highlighted
- Super fast

## FOR **Resource Managers**

- See a resource's full workload across all investments on the same screen
- **Pivot** by resource or by project
- Edit ETC even for non-projects (other work, services, etc.)
- Works with huge installations

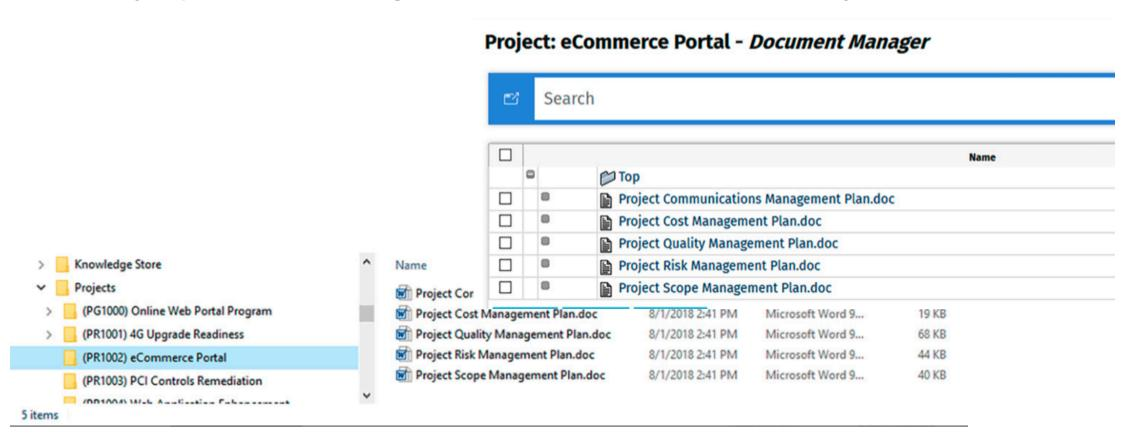
## Single Sign-on

- Simplify access to Clarity PPM
- Centralise control of Users and policies
- Supports deep links
- Kerberos/NTLMv2 or SAML 2 options



#### **Document Drive**

Easy quick editing of Documents in Clarity PPM



#### **Document Drive**

- Access the Clarity PPM Documents via a local folder
- Supports any existing WebDav Client
- Maintains folder structure
- Supports the Clarity PPM rights model
- Respects Document versioning

# Access Data

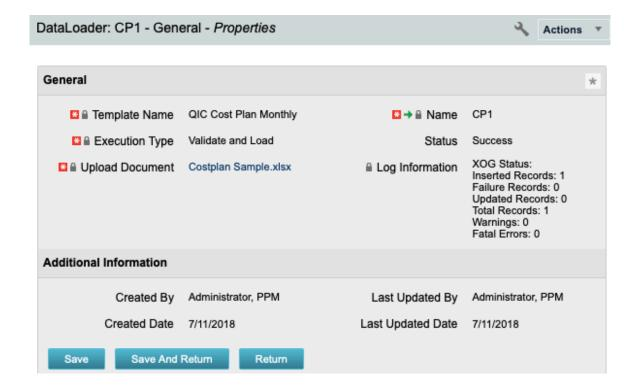




#### Data Loader

Fast bulk loading of Excel (XLSX) data

All within Clarity PPM



### Data Loader

Configurable templates

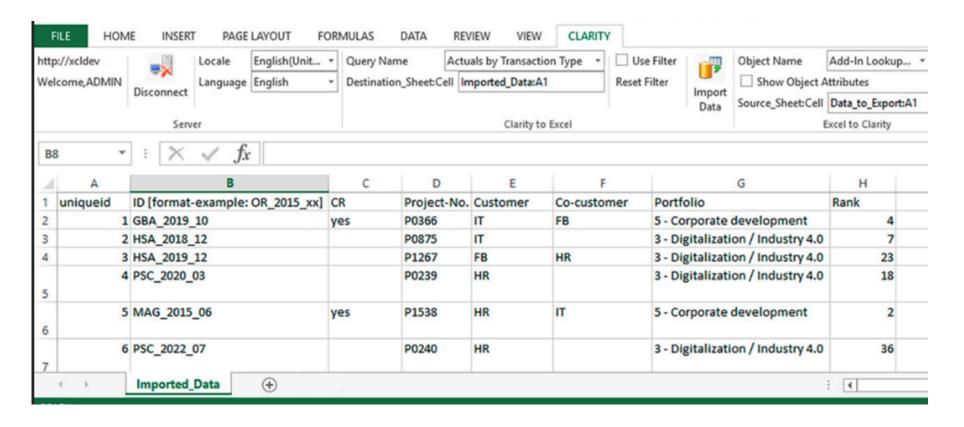
+	+ Filter: System Default ▼										
	ID	Excel Input Column A	Input Type	Section	Clarity Attribute	Is Active					
	order	Order	Number	Projects/Project/Tasks/Task	orderID	~					
	outlineLevel	Outline Level	Number	Projects/Project/Tasks/Task	outlineLevel	~					
	projectID	Project ID	String	Projects/Project	projectID	~					
	proj_name	Project Name	String	Projects/Project	name	~					
	resource_finish	Resource Finish Date	Date	Projects/Project/Tasks/Task/Assignments/TaskLabor	finish	~					
	resourceID	Resource ID	String	Projects/Project/Tasks/Task/Assignments/TaskLabor	resourceID	~					
	resource_start	Resource Start Date	Date	Projects/Project/Tasks/Task/Assignments/TaskLabor	start	~					
	finish	Task Finish Date	Date	Projects/Project/Tasks/Task	finish	~					
	taskID	Task ID	String	Projects/Project/Tasks/Task	taskID	~					
	name	Task Name	String	Projects/Project/Tasks/Task	name	~					
	start	Task Start Date	Date	Projects/Project/Tasks/Task	start	~					

	Active Resource or Role by Unique Name	Validation Query	active_resource_or_role	
	Active Role filter by Uniuqe Name	Validation Query	role_filter_by_unique_name	
	Active Users From User Name	Validation Query	active_users_from_userName	
0	Assignment ID from task ID and Resource ID	Mapping Query	assign_id from_task_and_res	
0	Assignment: Resource start between task start and finish	Validation Query	res_strt_btw_task_strt_nd_fini	

Configurable data validation & mapping

# Excel Exchange

Bi-directional exchange of data with Microsoft Excel



# Excel Exchange

Connect to Clarity PPM from Excel

Grab data from Clarity PPM with freely selectable objects

Filter for specific data

 Edit the data in Excel and save the changes to Clarity PPM

### Timeslicer

 Real-time direct access to all of the time scaled data stored in BLOBS/Image columns

SELECT C.PRID, E.STARTDATE, E.FINISHDATE, E.DUR/3600 FROM PRCALENDAR C

CROSS JOIN TABLE(PL\_PEM\_CRVLIB.CAL\_EXCEPTIONS(C.PRVALUE, 1)) E

	<b>⊕</b> PRID					
1	9	2020-03-02	00.00.00	2020-03-03	00.00.00	8
2	5000000	2019-05-06	00.00.00	2019-05-07	00.00.00	0
3	5000000	2019-05-27	00.00.00	2019-05-28	00.00.00	0
4	5000000	2020-03-02	00.00.00	2020-03-03	00.00.00	8

Use in Reports, Portlets or Processes





### TimeSlicer

Ships with approx. 50 functions

Oracle: single package PL\_PEM\_CRVLIB + Java code

SQL Server: Scalar and Table functions plus .NET assembly

Easy install

### TimeSlicer: Time Slices

- Removes the need to expand the TimeSlice date ranges.
- No need to create custom slices
- Slice by calendar periods and fiscal periods
- Weekly periods can start on any day of the week
- No date restriction

### TimeSlicer: What else

Extract BLOB segments

Report on Calendars, shifts and exceptions

Resource availability rate

Validates BLOBs – checking for errors

# Integrate



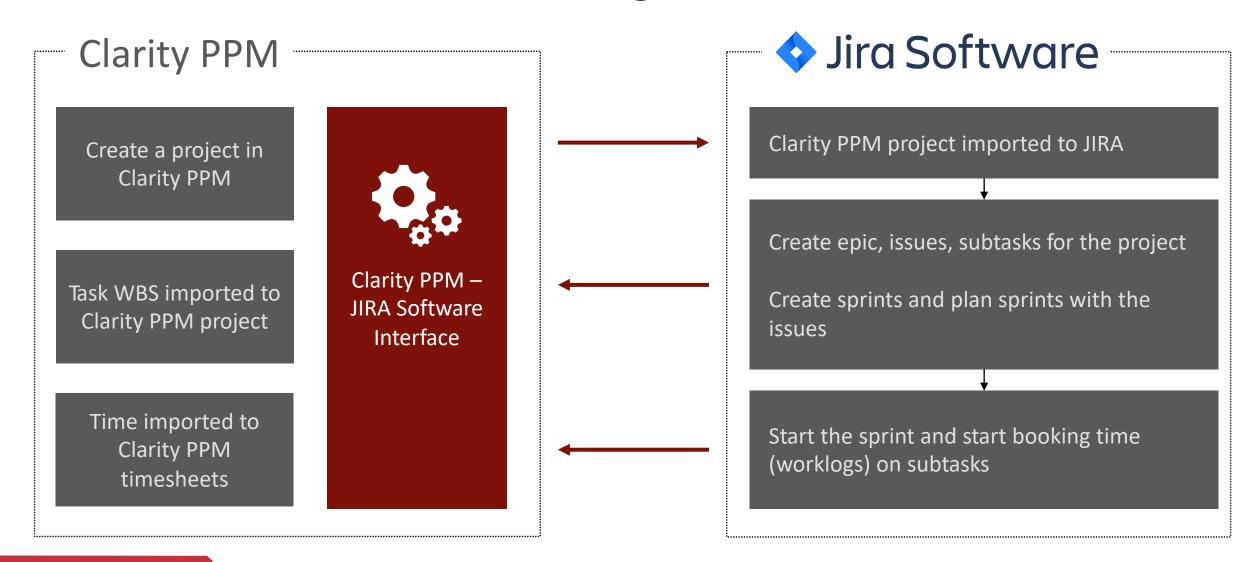


### Jira Integration

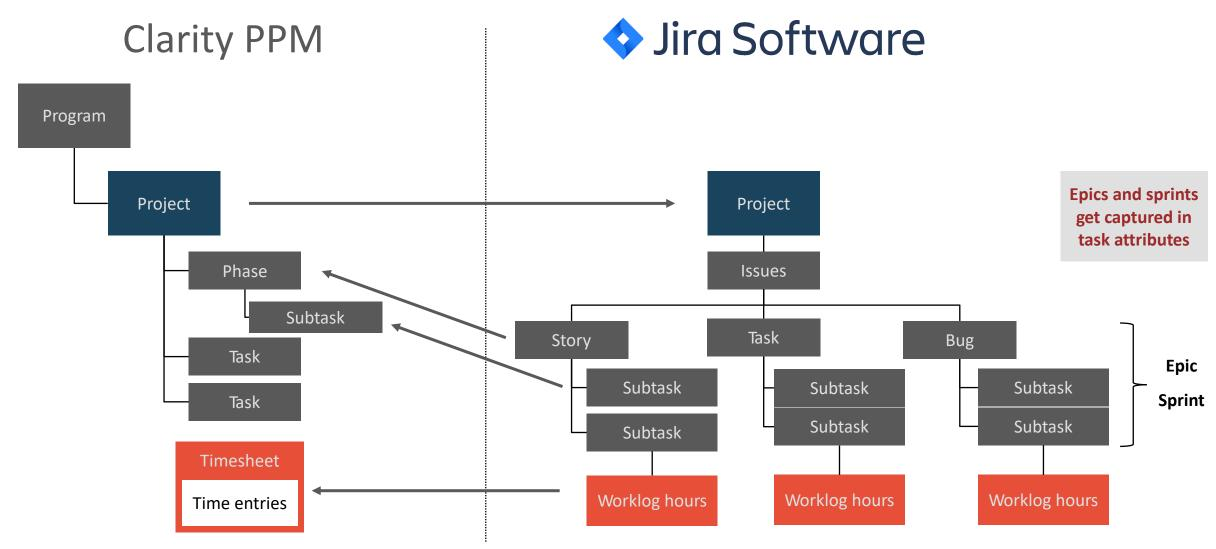
- See your Jira planned projects in Clarity PPM
- Avoid duplicating effort
- Minimise risk of errors

# Improve efficiency & data quality

# Jira Integration



# Jira Integration





### Team Capacity

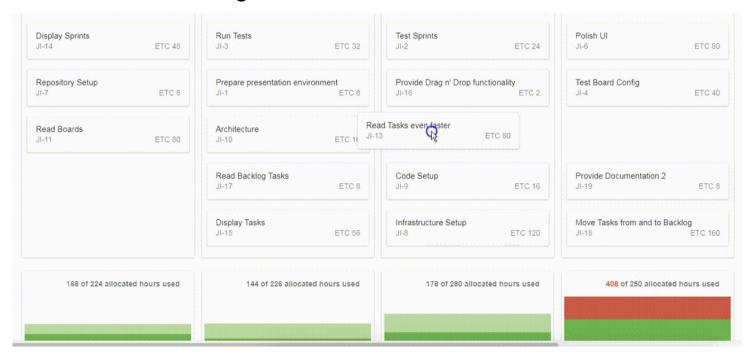
Clarity PPM for capacity and strategic planning

Jira for operational Sprint planning

 There's a need for data transparency between the two Resource planning processes

### **Team Capacity**

Unify Jira and Clarity PPM data



 Combine Sprint planning with Clarity PPM Team Capacity data

### Team Capacity

- Drag and drop users stories between sprints
- Provides immediate feedback on changing utilisation rates - allocation vs assignment
- Imports Jira tasks and sprints from Jira to Clarity PPM

Extending the value of Clarity PPM with pre-built components

# Questions?

### Thank you for attending

Extending the value of Clarity PPM with pre-built components



Phone

+44 844 736 2500



Email

sales@pemari.com



Website

https://www.pemari.com/

